HOW TO READ THIS REPORT

Each unit approx 5% Scale Color Codes (e.g. dark green ="Completely") I have opportunities to participate in making decisions that affect the whole school Survey Item % of each response category (e.g. 45% "Completely")

MEASURE SCORES

• Scores are calculated by aggregating the response items in that measure, giving more weight to those reponse items that are harder to agree with.

· Because schools are compared to other schools in the district, performance may be labeled "weak" despite having a majority of positive responses to individual items.



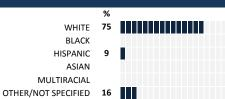
0-19 VERY WEAK

RESPONSE RATE

My School's Response Rate 31%

- Results not reported for schools with a response rate less than 30%.
- Results not reported for subgroups of less than 10; however, subgroup responses are included in school's aggregate ("All") results.
- · Response rate estimated by dividing the school's April 2014 enrollment by total number of children parents report having at the school.

SURVEYED PARENT RACE



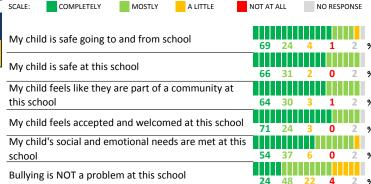
SCHOOL RECOMMENDATION

My School's Average Score

9.2

SCHOOL SAFETY

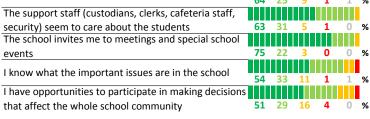
How much do you agree with the following statements about your child's school?



My School's Score

SCHOOL COMMUNITY

How much do you agree with the following statements about your child's school? SCALE: COMPLETELY MOSTLY A LITTLE NOT AT ALL NO RESPONSE The office staff greets visitors warmly I feel welcome when I visit the school The support staff (custodians, clerks, cafeteria staff, 63 31 5 **1** 0 security) seem to care about the students The school invites me to meetings and special school



QUALITY OF FACILITIES

My School's Score 0 **VERY WEAK**

How would you rate the quality of the following facilities at your school?

SCA	LE: EXCELLENT SATISFACTORY POOR DOI	N'T KN	OW/DI	NA	NO RE	SPONS	SE
	Your child's classroom	34	49	13	1	1	%
-	Computer lab(s)	18	51	14	14	1	%
	Library	22	16	23	36	3	%
-	Gym	12	3 9	42	5	2	%
	Food services/nutritious meals	12	40	20	26	2	%
-	Overall cleanliness of the school	46	48	2	2	2	%

PARENT-TEACHER PARTNERSHIP

Му	School's Score	31	WEAK

How much do you agree with the following statements about your child's

men men de yeu agree min ine jeneum g statements azeat yeur enma s												
teacher? SCALE: COMPLETELY MOSTLY A LITTLE	NOT AT	ALL	N	IO RESP	ONSE							
The teacher(s) respects me			Ш			ı						
The teacher(s) respects the	75	19	4	2	1	%						
The teacher(s) does his or her best to help my child												
learn	72	22	5	1	1	%						
The teacher(s) always has my child's best interest in												
mind	68	27	4	1	1	%						
I am comfortable sharing my concerns with this							,					
teacher(s)	73	18	5	2	1	%	•					
My child can learn a lot from this teacher(s)												
	69	24	4	2	1	%						
My child will be more successful as an adult because							S					
of this teacher(s)	63	25	7	4	1	%						
The teacher(s) let me know what they are working							I					
on in class	65	24	5	4	1	%	C					
The teacher(s) contacts me personally to discuss my							- 1					
child (strengths, weaknesses)	60	16	10	13	0	%	_					
The teacher(s) provides suggestions for how to							1					
support my child in school	58	22	11	8	1	%						

ADDITIONAL ITEMS

How much do you agree with the following statements?

	SCALE:	COMPLETELY	MOSTLY	A LITTLE	NOT	AT ALL	NO F	RESPONS	EΕ
,									
	I'm happ	y with my child'							
,	opportur	opportunities.					16 10	5	%
	I feel like grading practices in this school are fair			ir					
,	I feel like grading practices in this school are fair					43	4 0	2	%
	The child	dren at this scho	taff						
,	THE CHIC	il eli at tilis scrio	or respect the	5 3011001 3	54	43	0 0	3	%
	School ID -	610105	Networl	k - Netwo	rk 1				



Office of Accountability

November 2014